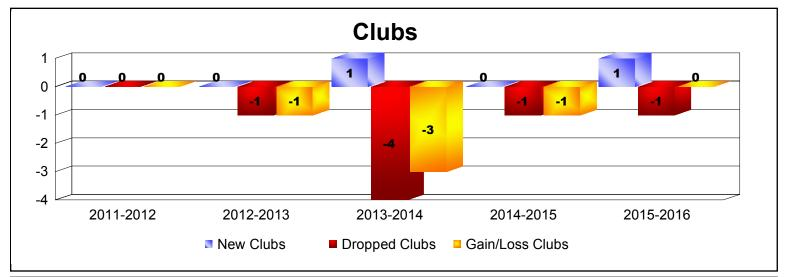
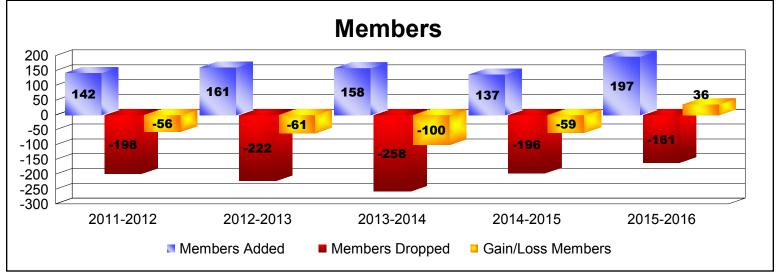
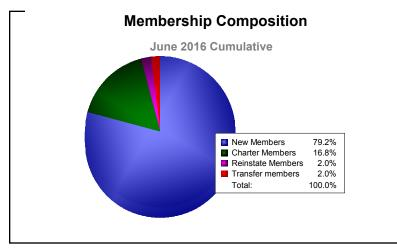
District 14 A

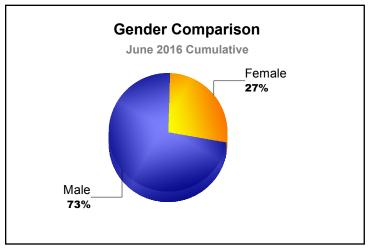
As of June 2016 Cumulative

| Year | New Clubs | Dropped Clubs | Gain/ Loss Clubs | New Members | Charter Members | Reinstate Members | Transfer Members | Total Member Added | Total Members Dropped | Gain/ Loss Members |
|-----------|--------------|------------------|------------------------|----------------|--------------------|----------------------|---------------------|--------------------------|-----------------------------|--------------------------|
| 2011-2012 | 0 | 0 | 0 | 127 | 0 | 8 | 7 | 142 | -198 | -56 |
| 2012-2013 | 0 | -1 | -1 | 153 | 1 | 2 | 5 | 161 | -222 | -61 |
| 2013-2014 | 1 | -4 | -3 | 97 | 47 | 9 | 5 | 158 | -258 | -100 |
| 2014-2015 | 0 | -1 | -1 | 108 | 3 | 18 | 8 | 137 | -196 | -59 |
| 2015-2016 | 1 | -1 | 0 | 156 | 33 | 4 | 4 | 197 | -161 | 36 |
| Average | 0 | -1 | -1 | 128 | 17 | 8 | 6 | 159 | -207 | -48 |









MBR0065 Page 1 of 1 9/15/2016 10:41:19AM